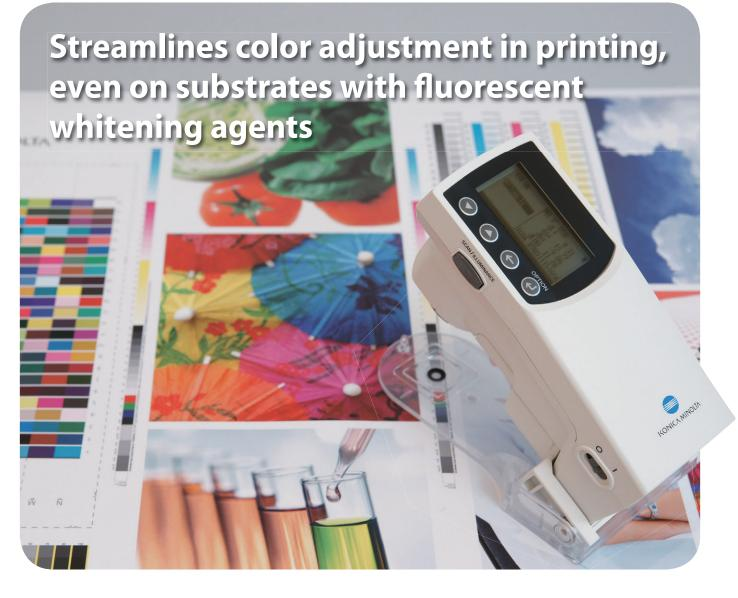


# Spectrodensitometer FD-7 / FD-5

# 3-in-1 next-generation measurement tool

Color		
Density		
Illumination		



Giving Shape to Ideas

A high-accuracy, compact, lightweight, handheld, next-generation spectrodensitometer that measures color, density, and illumination\* for applica tions from R&D to quality control.

# Color

#### The world's first measuring instrument that corresponds to Measurement Condition M1 of ISO 13655

- Konica Minolta's original VFS (Virtual Fluorescence Standard) technology enables L\*a\*b\* measurements corresponding to ISO 13655 Measurement Condition M1.
- The FD-7 and FD-5 can take measurements corresponding to all four of the ISO 13655 Measurement Conditions. Measurements corresponding to M1 are enabled by Konica Minolta's original VFS (Virtual Fluorescence Standard) technology, and measurements corresponding to M0 (CIE Illuminant A) and M2 (illumination with UV-cut filter) can also be taken. In addition, by attaching the included polarization filter, measurements corresponding to M3 (M2+ polarization filter) can be taken.

#### Scan measurements can be performed. (FD-7 only)

- Manual scan measurements can be performed when the instrument is connected to a PC.
- With optional software basICColor catch all, the colorimetric values, density values, and spectral reflectance values of various test charts (MediaWedge ECI2002, IT8.7/3, etc.) can be measured in a single operation.

#### Spectral output (FD-7 only)

• When the FD-7 is connected to a computer, the spectral reflectance data (380 to 730 nm) of samples under various illuminants and the spectral irradiance data (360 to 730 nm) of the environmental lighting can be measured and output to a computer. This makes the FD-7 ideal for research and development applications.

# Illumination

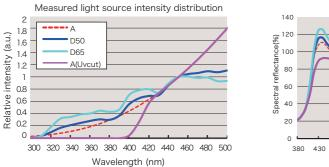
#### Illumination environment light

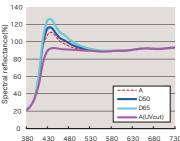
#### can be measured. (FD-7 only)

• The illuminance and color temperature in a color viewing cabinet or the actual ambient light under which printed materials will be evaluated can be measured.

#### Measured environmental light can be set as illumination light source (user illuminant)

• In the past, when measuring printed materials containing fluorescent whitening agents (FWA), large differences between measured values and visual evaluation sometimes occurred. But with the FD-7, colorimetric values can be calculated under the measured environmental light source, providing results which more closely correspond to on-site visual evaluation. This ensures customers receive the colors they want and eliminates time and labor lost resolving customer complaints due to the effects of FWA or metamerism.





Wavelength (nm)

By measuring the environm ental light source with an FD-7 master body and then transferring the user illuminant data to multiple FD-5 or FD-7 working bodies, color cont rol using the same illumination light source at multiple locations can be achieved. In addition, the automatic wavelength compensation function min imizes inter-instrument errors when using multiple instruments.

**Data Mana gement** 

Software FD-S1w

(included as stand ard accessory)

FD-S1w.exe • Color set manag ement functions (for instrument

Transfer of meas urement data to Excel<sup>®</sup> sheet.

Reading/registe ring of user illuminant data to/

ISO 12647 Check and Target Match functions)\*1\*

**Compatible Instruments** 

(Select one during installation

Display language

eter FD-7, FD-5

from instrument and storage as PC file

Features:

**System Requirements** 

Windows XP, Windows

t or 64-bit versions

ed the reco

xcel 2003 (Windows XP)

r Excel 2010 (32-bit version

aedware or the computer

nts for the compatib

tem to be used must meet or

S and Excel version being used

FD-5 (Working body)

FD-5 (Working body)

# Density

## Printing quality control functions including trapping, dot gain, etc.

Improvements in quality control functions to meet more advanced needs at printing locations.

Displays the color difference from the target color and the process color or spot color density adjustment needed to bring the measured color closer to the target color. By using the Target Match function, ink color adjustment can be performed without a computer or special software. Ideal for spot colors or process colors. · Displays color difference and density. · Displays estimated density adjustment needed to bring the measured color closer to the target color and the predicted color difference after adjustment.

- ISO 12647 check<sup>\*1\*2</sup>
- Gray balance



**FD-7** 

(Master bodv)

# \*FD-7 only



 A new industry-standard tool for commercial printing and packaging printing to improve productivity and quality at low cost.

• CMYK density • Dot area • Dot gain • Trapping • Simple density difference • PS plate dot area • PS plate dot gain • Spot color density



#### Target Match function "1"2

Measure color difference. **Result: Adjusting the density** of spot color with 400 nm peak absorbance from 0.86 to 1.16 is predicted to result in a color difference of 0.48.

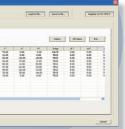


### Functions corresponding to various printing standards

 Pass/fail judgment against ISO, JapanColor, GRACoL<sup>®</sup>/SWOP<sup>®</sup> PSO, or user-defined custom targets can be performed. The FD-7 and FD-5 are ideal for on-site printing quality control.

- Color difference, TVI, and mid-tone spread can be evaluated.

Gray balance can be evaluated using the G7<sup>®</sup> evaluation method.





\*1 Target colors (color sets) must be set using the included FD Data Management Software FD-S1w. \*2 Backing conversion function converts the target values to enable evaluation even when backing conditions for samples do not match those of the targets.

#### Industry's first automatic wavelength

#### compensation function

- Wavelength compensation is performed during white calibration<sup>3</sup> without requiring additional work.
- Until now, wavelength compensation could only be carried out as one part of manufacturer servicing. This task is now performed whenever white calibration<sup>\*3</sup> is done, helping to maintain the high reliability of measurement values until the next periodic servicing.
- \*3 Except when polarization filter is attached.

#### World's lightest <sup>4</sup>

- The main body weighs only about 350g, and even with the target mask attached it's only about 430g, lighter than any previous spectrodensitometer.
- This reduces the load on the user's arm during work, improving efficiency when taking measurements over a long time.
- \*4 Display-equipped spectrodensitometer. As of December 1, 2012

#### Worry-free after-sales service

- · Worldwide service centers provide rapid support when needed.
- A comprehensive service network is in place to ensure that your instrument is always in top shape.

# **Optional accessories**

### XY Automatic Color-**Measurement Stage** ColorScoutA3+ \*5

The ColorScoutA3+ enables accurate, high-efficiency measurements of color charts with the Spectrodensitometer FD-7 and FD-5. It enables automatic positioning and measurement of the instrument, providing higher repeatability and reducing labor compared to manual measurements.




XY automatic color-measurement stage



- Using the ColorScoutA3+ with the FD-7 or FD-5 makes it easier to measure colorimetric data of color charts under ISO 13655 Measurement Condition M1 or a user-defined illumination light source (user illuminant) to create user color profiles that more closely match visual evaluation.
- Maximum measurable chart size of 320 x 460 mm improves measurement efficiency by allowing even large color charts to be measured in a single procedure without the need to cut up or tile the charts.
- Measurement of user-designed charts is also possible. The included ClrChrt software makes it easy to create a definition file for measuring the user-designed chart.

CIrChrt software (Included)

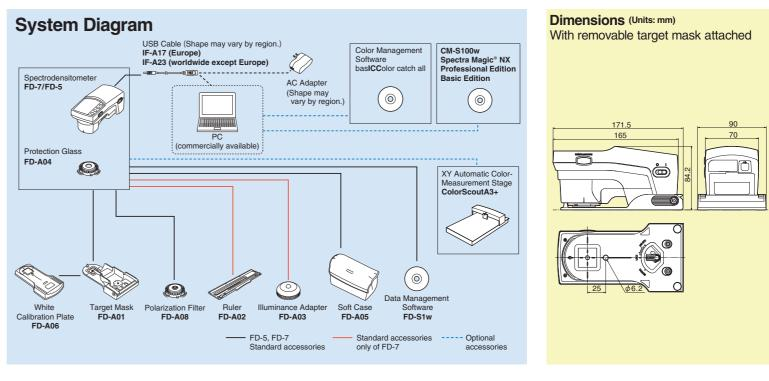


ColorChart minimum computing requirements	
OS; CPU	Windows <sup>®</sup> XP(32-bit), Windows <sup>®</sup> 7(32-bit, 64-bit); 300MHz or faster
Hard disk; Memory	30MB or more available disk space; 64MB or more



Wavelength-direction shift

Wavelength



## **Color Management Software** basICColor catch all \*5

Ideal software for guality control of process color printing targets for offset printing.

#### For major efficiency increases in daily color control work.

- Enables color reproduction closer to visual evaluation with simple operation.
- With basICColor catch all, commonly used templates and jobs are already included, so there is no need for measurement preparations such as setting target values, tolerances, etc.
- · When the software is started, just select the required measurement conditions in the Job Management screen. You can then connect immediately to the Spectrodensitometer FD-7 or FD-5, and PDF reports can be created and output automatically.
- Data are stored in ISO format (ISO 12642-2), so they can be fed back to profile creation software. Using Measurement Condition M1 or a userdefined illumination light source (user illuminant) enables color reproduction closer to visual evaluation.
- For ISO 12647-2 printing certification checks and print process guality management.

....

A. . . A. . . A. . .

Baganna B Genemanna ( O Genema Dage

Dege Tenante als

- Enables measurement of Fogra® and IDEAlliance® standards and certification checking.
- · In addition to CIELAB for color, evaluation results for CMYK dot gain and mid-tone spread as required for the above certification checking can also be easily obtained. This can help discover and resolve problems in the printing process at an early stage.

Minimum co	inimum computing requirements	
OS	Windows <sup>®</sup> XP SP3 (32-bit); Windows <sup>®</sup> Vista (32-bit); Windows <sup>®</sup> 7 (32-bit)	
CPU	Intel <sup>®</sup> Pentium <sup>®</sup> 4 Processor	
Memory	512MB	
Hard disk	At least 100MB of available disk space	

# Color Data Software SpectraMagic<sup>®</sup> NX \*5

Ideal for color-difference control of spot colors relative to target colors.

#### Achieves overall ease of use with free selection of evaluation equations and report formatting.

With the new  $E^*_{94}$  and  $E_{00}$  color difference equations as well as a user index that allows users to freely set their own evaluation equations, SpectraMagic® NX can meet a wide variety of user needs.

Measurement data can be displayed in list form or in objects such as spectral graphs, color-difference graphs, etc. that the user can freely lay out, and those objects can be copied and pasted as is into other software such as Excel® for easy data control. In addition, printing screens can also be designed using the same objects to create user-defined formats for easy-to-read reports.







Color-difference graph object Minimum Computing Requirements Windows® Vista Business 32 bit, 64 bit; Windows® 7 Professional 32 bit, 64 bit; Windows® 8 Pro 32 bit, 64 bit; Windows® 8.1 Pro 32 bit, 64 bit (English, Japanese, German, French, Spanish, Italian, Traditional Chinese, Simplified Chinese, OS Portuguese, and Hangul versions) The hardware of the computer system to be used must meet or exceed the greater of the recommended system requirements for the compatible OS being used or the following specifications CPU Pentium® III 600 MHz or higher (recommended) Memory 128 MB (256 MB recommended)



\*5 Measurements with polarization filter attached cannot be performed.





Hard disk 450 MB of available disk space (At least 400 MB of available space is required in the system drive.)

Function	FD-7	FD-5			
Density measurement functions	Density measurement functions				
Density, density difference					
Dot area					
Dot gain					
Trapping		•			
PS plate dot area					
PS plate dot gain					
Spot color density					
Gray balance					
Midtone spread		•			
ISO 12647 check					
Target match					
Colorimetric measurement functions					
L*a*b*					
L*C*h					
Hunter Lab	•				
Yxy	•				
XYZ					
⊿E* <sub>ab</sub> (CIE1976)	•	• • •			
⊿E* <sub>94</sub> (CIE1994)	•	•			
⊿E <sub>00</sub> (CIE2000)	•	•			
⊿E (Hunter)	•	•			
CMC (I:c)	•				
Illuminance measurement functions					
Illuminance					
Correlated color temperature	•				
Paper index	-				
WI/Tint (ASTME313-96)	•				
ISO Brightness (ISO2470-1)	•	•			
D <sub>65</sub> Brightness (ISO2470-2)	•	•			
Fluorescence index	•				
Spectral reflectance	-				
Spectral data output					
Memory	-				
Target density	30	30			
Target color	30	30			
Color sets of 15 colors each*1	50	50			
Other functions	50	50			
Manual scan*2					
Automatic function	•				
(density, dot area, color)	•				
PASS/FAIL judgment	•				
Software		-			
basICColor catch all	•				
FD-S1w	•	•			
SpectraMagic NX	•				
ClrChrt	-				
(Included with ColorScoutA3+)		•			

#### Main specifications

Illumination/viewing system	45°a: 0°(annular illumination)* <sup>3</sup> Conforms to CIE No. 15, ISO 7724/1, DIN5033 Teil 7, ASTM E 1164, and JIS Z 8722 Condition a for reflectance measurements.	
Spectral separation device	Concave grating	
Wavelength range	Spectral reflectance: 380 to 730 nm; Spectral irradiance (FD-7 only): 360 to 730 nm	
Wavelength pitch	10 nm	
Half bandwidth	Approx. 10 nm	
Measurement area	Ø3.5 mm	
Light source	LED	
Measurement range	Density: 0.0D to 2.5D; Reflectance: 0 to 150%	
Short-term repeatability	Density:   σ0.01D     Without polarization filter :   0.0D ~ 2.5D, Yellow 0.0D ~ 2.0D     With polarization filter :   0.0D ~ 2.5D, Yellow 0.0D ~ 1.8D     (When measurements taken 30 times at 10-second intervals after white calibration has been performed)     Colorimetric:   Within σ⊿E <sub>00</sub> 0.05 (Without polarization filter)     (When white plate is measured 30 times at 10-second intervals after white calibration has been performed)	
Inter-instrument agreement	Within $\angle E_{00}$ 0.3 (Average of 12 BCRA Series I color tiles compared to values measured with a master body under Konica Minolta standard conditions; without polarization filter )	
Measurement time	Approx. 1.4 s (single-point reflectance measurement without polarization filter)	
Measurement conditions	Corresponding to ISO 13655 Measurement Conditions M0 (CIE Illuminant A), M1 (CIE Illuminant D50), M2 (illumination with UV-cut filter), and M3 (M2 + polarization filter); User-defined illuminant	
Illuminant	A, C, D50, D65, ID50, ID65, F2, F6, F7, F8, F9, F10, F11, F12, User-defined illuminant	
Observer	2° or 10° Standard Observer	
Density	ISO Status T, ISO Status E, ISO Status A, ISO Status I; DIN16536	
Display language	English, French, German, Spanish, Japanese, Chinese (Simplified)	
Interface	USB 2.0	
Output data*2	Displayed values; Spectral reflectance data (FD-7 only); Spectral irradiance data (FD-7 only)	
Power	Rechargeable internal lithium-ion battery (Number of measurements per charge: Approx. 2,000 when new without polarization filter); AC adapter; USB bus power	
Size (W × D × H)	70 × 165 × 83 mm (Body only); 90 × 172 × 84 mm (With target mask attached)	
Weight	Approx. 350 g (Body only); Approx. 430 g (With target mask attached)	
Operation temperature/ humidity range	10 to 35°C, 30 to 85% relative humidity with no condensation	
Storage temperature/ humidity range	0 to 45°C, 0 to 85% relative humidity with no condensation	
Standard accessories	White Calibration Plate, Target Mask, Protection Glass, AC Adapter, USB Cable Soft Case, Polarization Filter, Data Management Software FD-S1w, Illuminance Adapter (FD-7 only), Ruler (FD-7 only)	
Optional accessories	Color Management Software bas <b>ICC</b> olor catch all, XY Automatic Color Measurement Stage Color Scout A3+, Color Management Software SpectraMagic NX	
*2 Available when using P	eck / Target match; Must be set using included FD-S1w software. C software. gths under 400nm is unidirectional.	

Displays shown are for illustration purpose only.
The specifications and appearance shown herein are subject to change without notice.
KONICA MINOLTA and the Konica Minolta logo and the symbol mark, and "Giving Shape to Ideas" and SpectraMagic™ are registered trademarks of KONICA MINOLTA, INC.

The basICColor logo is a registered trademark of basICColor GmbH.

• Other company names and product names used herein are trademarks or registered trademarks of their respective companies.

#### SAFETY PRECAUTIONS

For correct use and for your safety, be sure to read the instruction manual before using the instrument.

• Always connect the instrument to the specified power supply voltage. Improper connection may cause a fire or electric shock



Certificate No : LRQ 0960094/A Registration Date : March 3, 1995 Registration Date : March 12, 1997

 
 Phone : 888-473-2656 (in USA), Nieuwegein, Netherlands
 Phone : +31 (0) 30 248-1193

 München, Germany Roissy CDG, France
 Phone : +49 (0) 89 4357 156 0

 Warrington, United Kingdom Cinisello Balsamo, Italy
 Phone : +43 (0) 180 4357 156 0

 Phone : +43 (0) 180 4357 156 0
 Phone : +43 (0) 182 467300

 Västra Frölunda, Sweden Wrocław, Poland
 Phone : +44 (0) 143 322-9800

 Wrocław, Poland
 Phone : +48 (0) 71 73452-11

 Shanghai, China Beijing, China Chongqing, China
 Phone : +86- (0)21-5489 0202

 Phone : +86- (0)20-3826 4220
 Phone : +86- (0)22-3826 4220

 Phone : +86- (0)20-3826 4220
 Phone : +86- (0)27-8524 1971

 Phose : +86- (0)20-3826 4220
 Phone : +86- (0)27-8544 9942

 Phone : +65 6563-5533
 Phone : +82 (0)27-8544 9942

 Singapore
 Phone : +82 (0)2-523-9726

 Bangkok, Thailand
 Phone : +66-2361-3730
 KONICA MINOLTA, INC. Konica Minolta Sensing Americas, Inc. Konica Minolta Sensing Europe B.V. Osaka, Japan New Jersey, U.S.A. European Headquarter /BENELUX Fax: 201-785-2482 Fax : +31(0) 30 248-1280 Fax : +49(0) 89 4357 156 99 Fax : +49(0) 180 11 10 82 Fax : +49(0) 1925 711143 Fax : +49 02849488.30 Fax : +41(0) 43 322-9809 European Head German Office French Office UK Office Italian Office Swiss Office Swiss Office Nordic Office Polish Office SE Sales Division Beijing Office Guangzhou Office Chongqing Office Qingdao Office Wuhan Office Fax : +48 (0)71 734 52 10 Fax : +86-(0)21-5489 0005 Fax : +86-(0)20-3826 4223 Fax : +86-(0)20-3826 4223 Fax : +86-(0)23-6773 4799 Fax : +86-(0)23-8773 4799 Fax : +86-(0)23-8779 1873 Fax : +856560-9721 Fax : +82(0)31-995-6511 Fax : +66-2361-3771 Konica Minolta (CHINA) Investment Ltd.

Konica Minolta Sensing Singapore Pte Ltd. Konica Minolta Sensing Korea Co., Ltd. Konica Minolta, Inc.

Thailand Representative Office Addresses and telephone/fax numbers are subject to change without notice. For the latest contact information, please refer to the KONICA MINOLTA Worldwide Offices web page :

Sensing Business

©2010-2015 KONICA MINOLTA, INC.

#### http://konicaminolta.com/instruments/network